

https://periodicos.utfpr.edu.br/rbect

# Changes in previous ideas about point, line and plane through interaction with the FARMA tool

#### ABSTRACT

In this paper, we discuss the answers to a questionnaire involving basic concepts of geometry, which was applied to students of the ninth grade of Elementary School, before and after they interact with a tool called FARMA (Learning Tool for Remediation of Errors with Learning Mobility). The analysis of the answers came from a strategy of determination of substantive categories and theoretical categories. We observed that before the interaction with the tool the concepts presented by the students were closer to everyday ideas. After the interaction, there was a significant displacement of the answers in the direction of the correct concept, especially in the case of the point concept. This demonstrates the potential of the FARMA tool in teaching and learning Mathematics, especially Geometry.

**KEYWORDS:** Previous ideas in Geometry. Point, line, plane. FARMA. Quasi-Concept.

Sergio de Mello Arruda

sergioarruda@sercomtel.com.br 0000-0002-4149-2182 Universidade Estadual de Londrina, Londrina, Paraná, Brasil.

Fernando Henrique Pereira proffernandohp9@gmail.com 0000-0003-4705-0999 Colégio Objetivo, Itaporanga, São Paulo, Brasil.

Adriana Helena Borssoi adrianaborssoi@utfpr.edu.br 0000-0002-1725-6307 Universidade Tecnológica Federal do Paraná, Londrina, Paraná, Brasil.



### INTRODUCTION

We have known for a long time that when children arrive at school, they bring some conceptions related to different areas of knowledge. Such ideas, also called spontaneous conceptions, alternative conceptions, pre-conceptions or, more generally, previous ideas, have been systematically studied in some subjects, such as Physics, since the beginning of the 1970s.

Some authors consider that the expression "misconceptions" applies only to Physics, "errors" only to Mathematics and "misunderstandings" to both areas (NEIDORF et. al. 2020, p. 4).

In fact, in Mathematics there are several publications that address prior knowledge as errors. The report *Adding It Up: Helping Children Learn Mathematics,* published by the US National Research Council (NRC, 2001), opens Chapter 5 (The Mathematical Knowledge Children Bring to School) with the following sentence:

Children start learning Mathematics well before they enter Elementary School. Beginning in childhood and continuing through the preschool period, they develop a foundation of skills, concepts, and misconceptions about numbers and mathematics (NRC 2001, p. 157).

Ojose, in his book *Common Misconceptions in Mathematics: Strategies to Correct Them*, is more emphatic in identifying prior ideas as errors. He defines misconceptions as "misunderstanding or misinterpretation based on incorrect meaning", associated with "naive theories that impede rational reasoning of students" (OJOSE, 2015, p. xii). In this book, aimed especially at teachers in training or in service, the author addresses the misconceptions of students in arithmetic and algebra.

Mohyuddin and Khalil (2016) go in the same direction by stating that:

Errors and misconceptions that students develop during past classes or bring with them to school from the community can create obstacles to the continuous learning of Mathematical concepts, consequently producing poor performance in Mathematics (MOHYUDDIN; KHALIL, 2016, p. 134).

However, prior ideas have been seen for some time not only as problems or mistakes, but also as essential conditions for learning to happen. Ausubel was one of the educators who most called attention to the importance of prior ideas in teaching (MOREIRA, 2011, p. 171).

In fact, even in the early months, children are already beginning to aquire some basic notions in several areas that will become essential for them to advance in scientific knowledge (NRC, 2007, p. 3-1). For instance, some researchers have shown that very young children already have expectations about the physical behavior of objects:

Children aged 2.5 to 3.5 months are aware that objects continue to exist when they are hidden by other objects, that objects cannot remain stable without support, that objects move in continuous spatial trajectories, and that objects cannot move through the space occupied by other objects (BAILLARGEON, 1994, p. 133).

Regarding the concepts of size, weight and density, Smith, Carey and Wiser (1985) carried out tests with children aged 3 to 9 years old, in which they were



presented with objects made of different materials (plastic, rubber, wood and metal), asking what they were made of and whether, when cut into smaller pieces, would they continue to be the same kind of material. The researchers found that:

[...] for all ages, the children knew that the objects [...] were still made of the same type of material. Justifications changed with age. Half of the younger children (4 to 7 years old) mentioned only noticeable properties of the cut pieces to explain why it was still the same material (eg, it's still shiny or it's still thin). In contrast, the older children and the rest of the younger children [...] explicitly said that "cutting doesn't affect the material", "it's still paper because the cup was made of paper" or that "you just cut it, it it's still the same" (SMITH; CAREY; WISER, 1985, p. 42).

The perception that the social world is very different from the physical world also arises early in childhood. Children, although in their early years tend to attribute intentions to physical objects, they soon learn that entities in the social world have intentionality and that, for example, a ball cannot behave like a living being (NRC, 2007, p. 3-9).

This knowledge of the natural and social world, although based on common sense, serves as a basis for understanding the subjects that children will later encounter in school.

This is the view expressed in the report *How Students Learn: mathematics in the classroom* (NRC, 2005), which takes as its first principle the title Engaging with Prior Knowledge, stating that "new knowledge is built on an existing foundation of knowledge and experience" (NRC, 2005, p. 4).

Specifically in relation to previous conceptions in Geometry, Piaget, a pioneer in research on the development of children's thinking (PIAGET, 1929), published, in 1960, the book *The Child's Conception of Geometry*, which focuses mainly on issues related to measurements in geometric shapes (PIAGET; INHELDER; SZEMINSKA, 1960). Some recent works, inspired by the theory of meaningful learning, address previous conceptions in plane geometry. For example: Silva and Schirlo (2013) report a case study carried out with students from the sixth year of Elementary School; Pivatto (2014), presents a didactic experience carried out with second-year High School Students; Puhl and Feltes (2017), present a didactic unit applied to a third-year High School class.

We have found only one study, published in Turkish, which addresses misconceptions about point, line and plane by Öksüz (2010). The results of this study illustrated that the research subjects, gifted Elementary School students (seventh grade) have some difficulties in understanding the concepts of point, straight line, straight segment, radius and plane, such as:

[...] misconceptions about understanding real-world applications of geometric concepts, misunderstandings when using basic geometric concepts in complex problem-solving situations, misunderstandings about understanding different shapes (symbolic, visual, etc.) of the same geometric concepts, mistakes in the process of materializing undefined geometric concepts in their mental models, etc. (ÖKSÜZ, 2010, p. 509).

However, none of the works quoted in the previous paragraphs, including that of Öksüz, overlap with what we report here.



In general, the research question addressed in this article can be stated as follows: What conceptions about point, line, and plane can be found in answers from Elementary School students when interacting with learning objects through the FARMA tool and which can change in these conceptions be observed after this interaction?

Based on this question, this article aims to present and analyze the responses to a questionnaire involving basic concepts of geometry, which was applied to ninth-grade students, before and after they interacted with a tool called FARMA -Authoring Tool for Error Remediation with Mobility in Learning (MARCZAL, 2014). In addition to pointing out some previous ideas about the mathematical concepts of point, straight line, and plane, the analysis of the answers allowed us to measure the displacement of answers from everyday ideas to mathematically accepted concepts between the two moments.

Hereafter, we present the research methodology, discuss the data and make final considerations.

#### METHODOLOGY

This research is part of a professional Master's thesis that applied a tool called FARMA (Authoring Tool for Remediation of Errors with Mobility in Learning) to 33 ninth grade students of a public school in the state of Sao Paulo.

FARMA is a tool that enables the creation of Learning Objects (LO), extracting from it several mathematical concepts to be explored through interactions with the LO. According to Marczal and Direne (2012), one of the important features of the tool is its error feedback mechanism, allowing the student to restore the session to the moment the error occurred, exploring it in more detail.

For this investigation, several learning objects were elaborated for Geometry teaching. More details about the research context and the interactions that students had with the tool can be found in Pereira (2018).

The data survey was obtained through different collection procedures, including observations, notes, questionnaires, and activities. This article analyzes the students' answers to question number 2 of the questionnaire applied before and after the interaction with a Learning Object (LO) called Basic Elements of Geometry. Data were collected between May and July 2017. The question presented before and after the interaction with the Learning Object was as follows:

What idea do you have when it comes to: a) point; b) line; c) plane; how do you define these concepts?

According to Maxwell and Chmiel (2014, p. 22), there are two main approaches to data analysis: those based on similarity relationships and those based on contiguity relationships. Similarity relationships involve the observation of similarities or differences and are based on the comparison; this procedure is used to define categories and groups and compare data by category. Contiguitybased relationships involve looking for connections between things, the influence of one thing on another, relationships between parts, and so on. Similarity and contiguity refer to two fundamentally different types of relationships between things, which cannot be reduced to one another. From these two approaches, two



general data analysis strategies are derived: categorization strategies, which are based on similarity relationships, and connection strategies, which are based on contiguity relationships (MAXWELL and CHMIEL, 2014, p. 22).

In our case, we used the categorization strategy with two types of categories: substantive categories, which are primarily descriptive, close to the data and, in general, relate to the concepts and beliefs of the research subjects; and theoretical categories, which insert the coded data into an explicit theoretical framework, previously defined by the researcher (MAXWELL; CHMIEL, 2014, p. 25).

The substantive categories, which emerged from the units of analysis (answers to the questionnaire), had their names and descriptions partially based on the meanings and/or expressions of the word point, line, and plane in the Houaiss dictionary. Subsequently, the substantive categories were grouped into theoretical categories called: Concept, Quasi-concept, Daily Life, and Others, as described in Chart 1 (with an example for the concept of point). We emphasize that the substantive categories vary for each concept while the theoretical categories remain the same for the three concepts.

Theoretical category	Description
1 – Concept	When the student's answer was compatible with the definition of point, as presented in the LO.
2 – Quasi-concept	When the answer was located between the mathematical concept and some previous idea of a point.
3 – Daily	When the answer was directly related to the meanings of the word point used in everyday life.
4 – Others	When the answer was undefined or "I don't know".
	Source: Pereira (2018 n. 61)

Chart 1 – Theoretical categories

Source: Pereira (2018, p. 61).

It is important to emphasize that the theoretical categories in Chart 1 form a qualitative scale, ranging from the closest (Concept) to the smallest approximation (Others) with the mathematical concept involved.

The novelty introduced in the analysis was the idea of quasi-concept, inspired by Bernard's (1999) notion of quasi-concept. A quasi-concept would be a hybrid mental construction, which has two faces: a realistic face, based on data analysis of a situation; and an imprecision that makes it adaptable to various situations.

## DATA PRESENTATION

The presentation of data, for each concept, is performed using a chart and a graph in which we can see the variation in the distribution of responses between theoretical categories, before and after the student's interaction with the LO (Object of Learning). After this presentation, we analyze the differences in this variation for each of the concepts (point, line, and plane).



## Displacement of responses on the concept of POINT

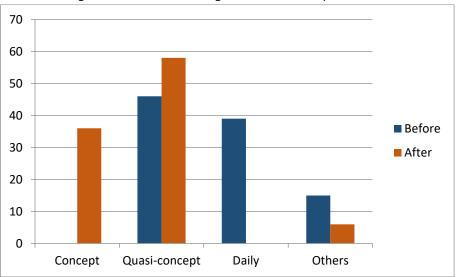
Chart 2 summarizes the displacement of responses between the two moments for the concept of point. This chart was built from Charts 7 and 8, shown in the Appendix.

Theoretical category	Substantive category (point)	Before (Chart 7)	After (Chart 8)
Concept	Form, Position and Dimension	0%	36%
Quasi- concept	Continuity, Geometry, Intersection, Sharp object, Mark, Single object, Place, Point object, and Symbology	46%	58%
Daily	School, Grammar, Local, Medicine and Regionalism	39%	0%
Others	Don't know, Undefined	15%	6%

Chart 2 –	Distribution	of response	s for the conce	nt of POINT
Churtz	Distribution	or response.		

Source: Pereira (2018, p. 66).

Figure 1 shows how the general categories for the concept of point varied before and after using FARMA:





Source: Pereira (2018, p. 66).

It is possible to clearly see that after using FARMA, the students' responses shifted to the left side of Figure 1, that is, they came closer to the mathematical concept of point. There was significant growth in the Concept column and the Quasi-Concept column also increased. The conclusion is that this shift involved shifts from everyday point ideas to ideas closer to the mathematical concept.



## Displacement of responses on the concept of LINE

Chart 3 summarizes the displacement of responses between the two moments for the concept of line. This chart was built from Charts 9 and 10, shown in the Appendix.

Theoretical category	Substantive category (line)	Before (Chart 9)	After (Chart 10)
Concept	Dimension, infinite	0%	12%
Quasi- Concept	Points, Line, Plane object, No curve object and Symbology.	70%	76%
Daily	Honesty	3%	0%
Others	Don't know, Undefined	27%	12%

Chart 3 –	Distribution	of response	s for the c	concept of LINE
Charts	Distribution	ULLC3POLISC		

Figure 2 shows how the general categories for the concept of line varied before and after using FARMA:

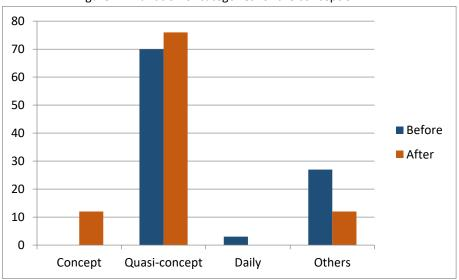


Figure 2 – Variation of categories for the concept of LINE

It is possible to notice that, after using FARMA, the answers related to the line (although in lesser intensity) also moved to the left side of Figure 2, that is, they came closer to the mathematical concept of line. There was an increase in the Concept column and the Quasi-Concept column also had a small increase. In analogy to the previous case (point), this shift involved changes from everyday ideas from a straight line to ideas closer to the mathematical concept.

#### **Displacement of answers on PLANE**

Chart 4 summarizes the shift in responses between the two moments for the concept of plan. This chart was built from Charts 11 and 12, shown in the Appendix.

Source: Pereira (2018, p. 70).

Source: Pereira (2018, p. 71).



Theoretical category	Substantive category (plane)	Before (Chart 11)	After (Chart 12)
Concept	Infinite	0%	6%
Quasi- Concept	Plane object, Quadrilateral, Line, Plane surface, Region, Symbology	48%	82%
Daily	Planning	12%	0%
Others	Don't know, Indefinite, didn't answer	40%	12%
	(2010 - 75)		

Chart A Distribution	- f	
Chart 4 – Distribution	of responses for the	concept of PLANE

Source: Pereira (2018, p. 75).

Figure 3 shows how the general categories for the plane concept varied before and after using FARMA:

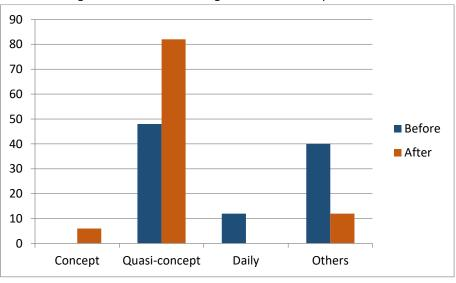


Figure 3 – Variation of categories for the concept of PLANE

It is possible to notice that, after using FARMA, the answers related to plane (although to a lesser extent) also moved to the left side of Figure 3, that is, they came closer to the mathematical concept of plan. There was a small increase in the Concept column and the Quasi-concept had a significant increase. Similar to previous cases, this shift involved shifts from everyday ideas from plan to ideas closer to the mathematical concept.

## ANALYSIS

From the observation of Figures 1, 2 and 3, for the three concepts, the enormous incidence of responses in the Quasi-Concept theoretical category, both before and after FARMA, is immediately noteworthy, which can be seen in Chart 5, where the numbers are the quantities of units of analysis (AU):

Source: Pereira (2018, p. 76).



Theoretical category	Substantive category (before)				Substa	antive cat (after)	egory	
	Point	Line	Plane	TOTAL	Point	Line	Plane	TOTAL
Concept	0	0	0	0	12	4	2	18
Quasi- Concept	15	23	16	54	19	25	27	71
Daily	13	1	4	18	0	0	0	0
Others	5	9	13	27	2	12	4	16
TOTAL	33	33	33	99	33	33	33	99

Chart 5 - Total	distribution	of Alls before	and after FARMA
Charl 5 – 10ta	ustribution	OF AUS DEIDIE	and aller FARIVIA

Source: Pereira (2018, p. 76).

Based on Chart 5, Figure 4 can be build:

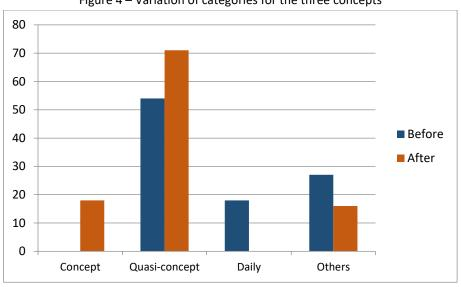


Figure 4 – Variation of categories for the three concepts

According to the figure, the highest incidence of responses was located in the Quasi-Concept category, both before and after FARMA. The migration of responses from the lower categories (Others and Daily life) to the higher categories (Quasi-Concept and Concept) was expressive.

It is also interesting, due to its importance in the responses, to compare the substantive categories found in the Quasi-Concept category, as shown in Chart 6.

Source: Pereira (2018, p. 77).



	Quasi-Concept	Description
	1.Continuity	Relates point to the idea of continuity, sometimes referring to a concept of Geometry
	2.Geometry	Relates point to some concept or content of Geometry
	3.Intersection	Relates point to the idea of intersection
	4.Sharp object	Relates point with sharp objects, which have a point or corner, sometimes mentioning Geometry objects
POINT	5.Mark	Relates point to a sign, design, stain, or mark, sometimes made by an object
	6.Single object	Refers to the point as something singular
	7.Place	Relates point to a delimited place in the plane or in space. The place is closer to the mathematical concept than the place
	8.Point object	Associates the point with a point object
	9.Simbology	Refers to the fact that points are usually indicated by capital letters
	10.Points	Relates line to two connected points or to several points together
	11.Line	Relates line to the drawing (scratch) made with a ruler or the abstract idea of a line
LINE	12.Plane object	Associates line with objects that are straight
	13.No curve object	Relates line to the absence of curves
	14.Simbology	Refers to the fact that lines are generally indicated by lowercase letters
	15.Plane object	Associate plane with plane objects
	16.Quadrilateral	Associates plane to a figure with four sides or formed by four lines
	17.Line	Associate plane with line
PLANE	18.Plane	Associates the plane with a flat surface, without ripples
	19.Region	Associates plane to a place, space or region occupied by bodies, points or lines
	20.Simbology	Refers to the fact that plans are generally indicated by Greek letters

Source: Pereira (2018, p. 77).

We can observe some similarities, such as, for example, some substantive categories refer to observable or ideal objects, such as the number 4, 6, 8, 12, 13, 15; in addition, for all concepts, a category called Symbology emerged. Further investigations can likely shed more light on such connections.



#### **FINAL CONSIDERATIONS**

In this article, we analyze changes in the conceptions of point, line, and plane of students in the ninth grade of Elementary School caused by the interaction with a Learning Object about basic concepts of Geometry, via the FARMA tool. We observed that before interacting with the tool, the concepts presented by the students were closer to everyday ideas. After the interaction, there was a significant shift in responses towards the correct concept, especially in the case of the point concept. This demonstrates the potential of the FARMA tool in teaching and learning Mathematics, especially Geometry.

The grouping of responses also revealed the importance of the proposition of the category called Quasi-Concept. In other words, between the concept accepted by the scientific community and the previous or everyday idea, there is an intermediate zone that could work for some students, such as Vygotsky's Zone of Proximal Development (REGO, 1998, p. 73) for the concepts of point, line, and plane. The Quasi-Concept idea could be explored in other areas and other teaching and learning situations.

Finally, we would like to comment that the analysis of the mathematical concepts that we have done here reminded us of the idea of a conceptual profile.

The conceptual profile is a research instrument created by Mortimer (1995), based on Bachelard's (1984) idea of epistemological profile. Both the epistemological and the conceptual profile are usually represented by a set of zones, which resembles a bar graph. One zone of the conceptual profile may differ from the other both epistemically and ontologically. The conceptual profile was mainly applied to the teaching of Science (chemical reactions, heat, energy, mass, radiation, etc.), but it can also be found in some areas of Mathematics as a function (CARRIÃO, 1998; RIBEIRO, 2013) and fractions (GUABIRABA, 2008).

In a way, we could say that Figures 1, 2, and 3 show changes in the conceptual profiles of point, line, and plane, respectively, before and after the interaction with FARMA. We emphasize, however, that for this case the profile has four fixed zones, which follow a scale that varies according to the greater or lesser approximation with the mathematical concept. Another difference is that while the conceptual profile, in general, applies to only one subject, in our case it is the profile of a class of 33 students.



# MUDANÇAS NAS IDEIAS PRÉVIAS SOBRE PONTO, RETA E PLANO POR MEIO DA INTERAÇÃO COM A FERRAMENTA FARMA

#### RESUMO

Nesse artigo discutimos as respostas a um questionário envolvendo conceitos básicos de Geometria, o qual foi aplicado a estudantes do nono ano do Ensino Fundamental, antes e depois dos mesmos interagirem com uma ferramenta denominada FARMA (Ferramenta de Autoria para Remediação de Erros com Mobilidade na Aprendizagem). A análise das respostas se deu a partir de uma estratégia de categorização e determinação de categorias substantivas e categorias teóricas. Observamos que antes da interação com a ferramenta, os conceitos apresentados pelos estudantes estavam mais próximos de ideias do cotidiano. Após a interação, houve significativo deslocamento das respostas na direção do conceito correto, principalmente no caso do conceito de ponto. Isso demonstra o potencial da ferramenta FARMA no ensino e aprendizagem de Matemática, em especial da Geometria.

**PALAVRAS-CHAVE**: Ideias prévias em Geometria. Ponto, reta e plano. FARMA. Quase-conceito.



## ACKNOWLEDGMENTS

1 We would like to express our gratitude towards CNPq for the financial support. We are grateful for the contributions of Dr. Marcelo Souza Motta (Federal Technological University of Paraná, Curitiba, Brazil).

#### REFERENCES

BACHELARD, G. **A Filosofia do Não**: filosofia do novo espírito científico. São Paulo: Abril Cultural. 1984. Coleção Os Pensadores.

BAILLARGEON, R. How do infants learn about the physical world? **Current Directions in Psychological Science**, [*s. l.*], n. 3, p. 133-140, 1994.

BERNARD, P. (1999) 'La cohésion sociale: critique dialectique d'un quasi-concept', **Lien social et Politiques,** 41, p. 47-59.

CARRIÃO, A. A aquisição do conceito de função: perfil das imagens produzidas pelos alunos. *In*: ENCONTRO BRASILEIRO DE ESTUDANTES DE PÓS-GRADUAÇÃO EM EDUCAÇÃO MATEMÁTICA, 2., 1998, Rio Claro. **Anais** [...]. Rio Claro, 1998, p. 99-103.

GUABIRABA, S. C. S. Formação do conceito de fração numa perspectiva histórico-crítica do ponto de vista Psicogenético Piagetiano, 2008. Dissertação (Mestrado em Ensino de Ciências e Matemática) – Universidade Luterana do Brasil, Canoas, 2008.

MARCZAL, D. **Farma**: uma ferramenta de autoria para objetos de aprendizagem de conceitos matemáticos. 2014. Tese (Doutorado em Informática) – Universidade Federal do Paraná. 2014.

MAXWELL, J. A; CHMIEL, M. Notes toward a theory of qualitative data analysis. *In*: FLICK, U. **The SAGE Handbook of Qualitative Data Analysis**. Los Angeles, London: SAGE Publications, 2014.

MOHYUDDIN, R. G.; KHALIL, U. Misconceptions of students in learning mathematics at primary level. **Bulletin of Education and Research**, [s. l.], v. 38, n. 1, p. 133-162, 2016.

MOREIRA, M. A. Teorias da aprendizagem. São Paulo: EPU, 2011.

MORTIMER, E. F. Conceptual change or conceptual profile change? **Science & Education**, [*s. l.*], v. 4, n. 3, p. 265-287, 1995.



NATIONAL RESEARCH COUNCIL. Adding it up: helping children learn mathematics. KILPATRICK, J.; SWAFFORD, J.; FINDELL, B. (ed.). **Mathematics Learning Study Committee, Center for Education, Division of Behavioral and Social Sciences and Education**. Washington, DC: National Academy Press. 2001.

NATIONAL RESEARCH COUNCIL. **How Students Learn**: Mathematics in the Classroom. Committee on How People Learn, A Targeted Report for Teachers, M.S. Donovan and J.D. Bransford, Editors. Division of Behavioral and Social Sciences and Education. Washington, DC: The National Academies Press. 2005.

NATIONAL RESEARCH COUNCIL. **Taking science to school**: learning and teaching science in grades K-8. Washington: National Academies Press, 2007.

NEIDORF, T.; ARORA, A.; ERBERBER, E; TSOKODAYI, Y; MAI, T. **Student Misconceptions and Errors in Physics and Mathematics**: Exploring Data from TIMSS and TIMSS Advanced. Switzerland: IEA, Springer Open. 2020.

OJOSE, B. **Common Misconceptions in Mathematics**: strategies to correct them. Lanham: University Press of America, 2015.

ÖKSÜZ, C. Seventh Grade Gifted Students' Misconceptions on Point, Line and Plane Concepts. **Elementary Education Online**, vol. 9, n. 2, p. 508–525, 2010.

PEREIRA, F. H. **Um estudo sobre o ensino de geometria com o uso da FARMA**. 2018. Dissertação (Mestrado Profissional em Ensino de Matemática) – Universidade Tecnológica Federal do Paraná, Londrina, 2018.

PIAGET, J. **The child's conception of the world**. London: Routledge & Kegan Paul Ltd., 1929.

PIAGET, J.; INHELDER, B.; SZEMINSKA, A. **The child's conception of geometry.** London: Routledge. 1960.

PIVATTO, W. B. Os conhecimentos prévios dos estudantes como ponto referencial para o planejamento de aulas de Matemática: análise de uma atividade para o estudo de Geometria esférica. **REVEMAT**, Florianópolis (SC), v. 9, n. 1, p. 43-57, 2014.

PUHL, C. S.; FELTES, C. M. Um organizador prévio para a aprendizagem de Geometria plana. **Destaques Acadêmicos**, Lajeado, v. 9, n. 4, p. 8-24, 2017.



REGO, T. C. **Vygotsky**: uma perspectiva histórico-cultural da Educação. Petrópolis: Vozes, 1998.

RIBEIRO, A. J. Elaborando um perfil conceitual de equação: desdobramentos para o ensino e a aprendizagem de Matemática. **Ciênc. educ.**, Bauru [*online*], v. 19, n. 1, p.55-71, 2013.

SILVA, S. C. R.; SCHIRLO, A. C. Conhecimentos prévios de Geometria plana: estudo de caso com estudantes do sexto ano do Ensino Fundamental. **Revista Dynamis**, Blumenau, v. 19, n. 1, p. 58-68, 2013.

SMITH, C.; CAREY, S.; WISER, M. On differentiation: a case study of the development of the concepts of size, weight, and density. **Cognition**, Bethesda, n. 21, p. 177-237, 1985.

#### APPENDIX

The idea of POINT, LINE and PLANE before and after the interaction with the Learning Object (FARMA).

Theoretical category	Substantive category (point)	Description	Unity of analysis	Student
	Continuity	Relates point to the idea of continuity, sometimes referring	a) POINT: Somenthing that continues	A2
	Continuity	to some concept of Geometry	a) POINT: It's something that can be continued in a line	A3
			a) POINT: Graphs	A28
Quasi-	Geometry	Relates point to some concept or content of	a) POINT: Sides, angles	A32
		Geometry	a) POINT: where the line pass	A33
Concept 15 UA	Intersection Sharp object	Relates point to the	a) POINT: Connection between two lines	A18
(46%)		idea of intersection	POINT: Connection between two lines	A9
		Relates point with sharp objects, which	<ul> <li>a) POINT: the corner of the blackboard</li> </ul>	A7
		bbject have a point or corner, sometimes mentioning Geometry objects	a) POINT: It's when something is pointed, such as a triangle, it has a point	A4
	Mark	Relates point to a sign, design, stain, or mark, sometimes made by an object	a) POINT: They are points similar to the final point marked by the chalk.	A20

#### Chart 7 – POINT (before FARMA) by category

Page | 145



			a) POINT: Something that marks	A21
			a) POINT: A little ball	A29
			a) POINT: A little dot	A30
			a) POINT: A pen point	A6
			a) POINT: a point	A26
	School	Relates point to evaluative activities at	a) POINT: The point of note when you take off.	A5
		school	a) POINT: Teacher's grade	A22
			a) POINT: It's the period I use when there's a sentence.	A1
	Grammar	Relates point to some grammar punctuation	a) POINT: Period	A15
	e.e.ma	mark	a) POINT: End, exclamation.	A19
			<ul> <li>a) POINT: A period</li> <li>that ends sentence</li> </ul>	A27
			a) POINT: A public place.	A10
Daily 13 UA	Place	Relates point to a Place place, indicating a place in everyday life.	a) POINT: It's a particular place.	A16
(39%)			a) POINT: From point to point, from place to place	A24
			a) POINT: Starting point.	A31
	Medicine	Relates point to surgical stitch or suture in Medicine	a) POINT: When you cut and then you have to stitch.	A8
	Weutine	(the word used is the same in Portuguese)	<ul> <li>a) POINT: You get</li> <li>hurt and have to go to</li> <li>the doctor to stitch.</li> </ul>	A23
	Region	Relates point to some everyday or regional expression	a) POINT: The point when there's something ready, like, there's something in point.	A13
			a) POINT: I don't know.	A12
Others 5 UA (15%)	Doesn't know	Write explicitly that you doesn't know	a) POINT: I don't know.	A14
			a) POINT: I don't know.	A17
	Undefined	Refers to the point in an indefinite or	a) POINT: In Mathematics there is a point in Portuguese.	A11
		incomprehensible way	a) POINT: Link to each other	A25

Page| 146

Source: Pereira (2018, p. 62-63).



Chart 8 – POINT (after FARMA) by cathegory				
Theoretical	Substantive	- · · ·		
category	category	Description	Unity of analysis	Student
<u> </u>	(point)			
	Figure	Relates point to some geometric figure, in particular to the crossing of two straight lines	a) POINT: it's the geometric figure formed from two lines	A23
	Position	Relates point to the determination of a position (in space)	a) POINT: it's an element that indicates a position	A10
			a) POINT: point is a point with no dimension	A1
			a) POINT: It has no dimension in relation to the other points	A2
Concept			a) POINT: It is an object in space that cannot be measured	A3
12 UA			a) POINT: point	A4
(36%)	Dimension	nension Relates the point to an object without dimension, size, or unmeasurable	without measure a) POINT: It may be something you	A7
			cannot measure a) POINT: it's an object that has no definition, dimension and shape.	A12
			a) POINT: Point with no dimension	A22
			a) POINT:The point has no size	TA24
			a) POINT: The point has no dimension	A25
			a) POINT: The point is everywhere, because it has no size	A28
	Singular object	Refers to the point as something singular	<ul> <li>a) POINT: POINT is a unique thing, it is not formed by anything</li> </ul>	A8
Quasi-	Place	Relates point to a delimited place in the	a) POINT: It's a delimited place on the plane	A9
Concept 19 UA		plane or in space	a) POINT: It is used to mark place in space.	A11
(58%)			a) POINT: It is a hole.	A13
	Mark	Relates point to a	a) POINT: Map marks to mark cities	A14
	Mark	sign, design, stain or mark	a) POINT: I saw that it is when there is a little spot	A5

## Chart 8 – POINT (after FARMA) by cathegory



2 UA (6%)	Undefined	with meaning that is difficult to understand	a) POINT: At one point of one	A19
Others		Refers to the point in an indefinite way or	a) POINT: The study of a point.	A16
			a) POINT: We always use capital letters to put a point.	A29
	Simbology	points are usually indicated by capital letters	a) POINT: we use capital letters from our alphabet: A. B, C	A20
		Refers to the fact that	a) POINT: Quando usa letras maiúsculas	A17
			a) POINT: Quando usa letras maiúsculas	A15
			a) POINT: When using capital letters.	A6
			a) POINT: A fan (refers to the center of the fan)	A33
	Point object	Associates the point with a point object	a) POINT: The head of a nail.	A32
			a) POINT: a star in the sky is an example of point	A21
			a) POINT: Stars in the sky	A31
			a) POINT: a star in the sky is a point	A27
			a) POINT: Graphite tip mark on a paper	A30
			a) POINT: The touch of a pencil on paper is a point	A26
			the idea of a spoint	
			a) POINT: A needle hole in a paper gives	A18

Source: Pereira (2018, p. 63-65).

	Chart 9	– LINE (before FARMA)	by category	
Theoretical category	Substantive category (point)	Description	Unity of analysis	Student
			b) LINE: It is connected by two points	A29
Quasi- Concept 23 UA	Points	Relates line to two connected points or to several points	b) LINE: points together, lots of points close and glued	A32
(70%)		together	b) LINE: When you have two points and go through the middle.	A33

Page| 148



Others 9 UA	Undefined	Refers to the line in a redundant, indefinite	b) LINE: What is a line is linear.	A15
Daily 1 UA (3%)	Honesty	It associates line with integrity, probity and rectitude	b) LINE: When people are linear.	A10
	No curve object	Relates line to the absence of curves	b) LINE: Something with no curves. b) LINE: It's something literally linear, with no curves or anything like that.	A2 A3
			<ul><li>b) LINE: A linear thing.</li><li>b) LINE: Something</li></ul>	A25
		Associates line with objects that are straight	b) LINE:Almost everything is a line blackboard, floor, eraser.	A24
	Plane object		b) LINE: Lines are the same as guitar strings or meeting something.	A20
			b) LINE: A linear road.	A19
			b) LINE: A fishing rod.	A13
			example. b) LINE: A ruler.	A1 A5
	Line		line. b) LINE: It's a road, for	A30 A1
			<ul> <li>b) LINE: It's like a ruler that traces and stands the line.</li> <li>b) LINE: A straight</li> </ul>	A27
			line. b) LINE: A scratch with the ruler.	A21 A23
			<ul> <li>b) LINE: A line, object, etc., wtih no curves.</li> <li>b) LINE: A stretched</li> </ul>	A16
		drawing (scratch) made with a ruler or the abstract idea of a line	b) LINE: A line or ruler to measure lines.	A11
		Relates line to the	the ruler. b) LINE: Two lines that can cross or be	A8 A9
			lines. b) LINE: A line using	A7
			b) LINE: A line. b) LINE: Can be to	A6
			b) LINE: A line or when something is in the same position, that is, when it is linear.	A4

Page| 149



(27%)		or incomprehensible way	<ul> <li>b) LINE: Straight lines are those with corners.</li> </ul>	A18
			b) LINE: A mark.	A22
			b) LINE: A line.	A26
			b) LINE: Graphs.	A28
			b) LINE: I don't know.	A12
	Doesn't know	Write explicitly that	b) LINE: I don't know.	A14
	DUESH L KHOW	doesn't know	b) LINE: I don't know.	A17
			b) LINE: I don't know.	A31

Source: Pereira (2018, p. 67-68).

Chart 10 - LINE (	(after FARMA)	) b	v category

			, ,,,,,,,,,,,,,,,,,,,,,,,,,,,,,,,,,,,,,	
Theoretical category	Substantive category (point)	Description	Unity of analysis	Student
	Dimension	Relates line to a geometric object of one dimension	b) LINE: it is a geometric object infinite in one dimension.	A10
Concept 4 UA			<ul><li>b) LINE: it is formed by infinite points.</li></ul>	A8
(12%)	Infinite	Relates line to infinite points	b) LINE: On a line there are infinite points.	A19
			<ul> <li>b) LINE: There are infinite points.</li> </ul>	A27
		Relates line to the drawing (scratch)	<ul> <li>b) LINE: Straight line</li> <li>that has two points.</li> </ul>	A2
			b) LINE: It is a line.	A4
			<ul> <li>b) LINE: A well- stretched line, guitar string.</li> </ul>	A13
Quasi-	Line	made with a ruler or the abstract idea of a line	<ul> <li>b) LINE: A line with no beginning and no end.</li> </ul>	A22
Concept 25 UA (76%)			<ul> <li>b) LINE: It is the geometric figure formed from a line.</li> </ul>	A23
			b) LINE: The line of a notebook.	A33
	Plane object	Associates line with objects that are	b) LINE: A tightly stretched rope gives the idea of a straight line.	A18
		straight	b) LINE: A stretched wire.	A21



			b) LINE: A well-	
			stretched strip is a	A26
			straight one.	
			b) LINE: A well-	A 2 0
			stretched strip.	A30
			b) LINE: Awell-	4.2.1
			stretched string.	A31
			b) LINE: a pen.	A32
			b) LINE: A line can be	
			the meeting of two	A1
			points.	, <u>.</u>
			b) LINE: The meeting	
			of two points through	A3
			a line.	73
			b) LINE: It has two	
			little dots and a line	A5
			b) LINE: There are	
		Relates line to two	many points in a line.	A7
	Points	connected points or	b) LINE: Row sets of	
	Points	to several points		A11
		together	points.	
			b) LINE: Set of many	
			points in a straight	A12
			line.	
			b) LINE: The study of	
			a line that has two	A16
			points.	
			b) LINE: Linked	
			points, I saw it can	A28
			have two points.	
			b) LINE: When we use	
				Δ15
			lowercase letters.	A15
			lowercase letters. b) LINE: When we use	
				A15 A17
		Refers to the fact that	b) LINE: When we use	
	Simbology	Refers to the fact that lines are generally	b) LINE: When we use lowercase letters.	
	Simbology		<ul><li>b) LINE: When we use lowercase letters.</li><li>b) LINE: When we use</li></ul>	A17
	Simbology	lines are generally	<ul><li>b) LINE: When we use lowercase letters.</li><li>b) LINE: When we use lowercase letters of</li></ul>	A17
	Simbology	lines are generally indicated by	<ul> <li>b) LINE: When we use lowercase letters.</li> <li>b) LINE: When we use lowercase letters of the alphabet: a, b, c</li> </ul>	A17
	Simbology	lines are generally indicated by	<ul> <li>b) LINE: When we use lowercase letters.</li> <li>b) LINE: When we use lowercase letters of the alphabet: a, b, c</li> <li>b) LINE: We always</li> </ul>	A17 A20
	Simbology	lines are generally indicated by	<ul> <li>b) LINE: When we use lowercase letters.</li> <li>b) LINE: When we use lowercase letters of the alphabet: a, b, c</li> <li>b) LINE: We always use lowercase letters</li> </ul>	A17 A20 A29
	Simbology	lines are generally indicated by	<ul> <li>b) LINE: When we use lowercase letters.</li> <li>b) LINE: When we use lowercase letters of the alphabet: a, b, c</li> <li>b) LINE: We always use lowercase letters to set a straight line.</li> </ul>	A17 A20
	Simbology	lines are generally indicated by	<ul> <li>b) LINE: When we use lowercase letters.</li> <li>b) LINE: When we use lowercase letters of the alphabet: a, b, c</li> <li>b) LINE: We always use lowercase letters to set a straight line.</li> <li>b) LINE: When we use lowercase letters.</li> </ul>	A17 A20 A29 A6
	Simbology	lines are generally indicated by	<ul> <li>b) LINE: When we use lowercase letters.</li> <li>b) LINE: When we use lowercase letters of the alphabet: a, b, c</li> <li>b) LINE: We always use lowercase letters to set a straight line.</li> <li>b) LINE: When we use lowercase letters.</li> <li>b) LINE: Colinear</li> </ul>	A17 A20 A29
	Simbology	lines are generally indicated by lowercase letters	<ul> <li>b) LINE: When we use lowercase letters.</li> <li>b) LINE: When we use lowercase letters of the alphabet: a, b, c</li> <li>b) LINE: We always use lowercase letters to set a straight line.</li> <li>b) LINE: When we use lowercase letters.</li> <li>b) LINE: Colinear lines.</li> </ul>	A17 A20 A29 A6 A14
	Simbology	lines are generally indicated by lowercase letters Refers to the line in a	<ul> <li>b) LINE: When we use lowercase letters.</li> <li>b) LINE: When we use lowercase letters of the alphabet: a, b, c</li> <li>b) LINE: We always use lowercase letters to set a straight line.</li> <li>b) LINE: When we use lowercase letters.</li> <li>b) LINE: Colinear lines.</li> <li>b) LINE: The line has</li> </ul>	A17 A20 A29 A6
Others		lines are generally indicated by lowercase letters Refers to the line in a redundant, indefinite	<ul> <li>b) LINE: When we use lowercase letters.</li> <li>b) LINE: When we use lowercase letters of the alphabet: a, b, c</li> <li>b) LINE: We always use lowercase letters to set a straight line.</li> <li>b) LINE: When we use lowercase letters.</li> <li>b) LINE: Colinear lines.</li> <li>b) LINE: The line has only one size.</li> </ul>	A17 A20 A29 A6 A14
Others (12%)	Simbology Undefined	lines are generally indicated by lowercase letters Refers to the line in a redundant, indefinite or incomprehensible	<ul> <li>b) LINE: When we use lowercase letters.</li> <li>b) LINE: When we use lowercase letters of the alphabet: a, b, c</li> <li>b) LINE: We always use lowercase letters to set a straight line.</li> <li>b) LINE: When we use lowercase letters.</li> <li>b) LINE: Colinear lines.</li> <li>b) LINE: The line has only one size.</li> <li>b) LINE: The line has a</li> </ul>	A17 A20 A29 A6 A14 A24
		lines are generally indicated by lowercase letters Refers to the line in a redundant, indefinite	<ul> <li>b) LINE: When we use lowercase letters.</li> <li>b) LINE: When we use lowercase letters of the alphabet: a, b, c</li> <li>b) LINE: We always use lowercase letters to set a straight line.</li> <li>b) LINE: When we use lowercase letters.</li> <li>b) LINE: When we use lowercase letters.</li> <li>b) LINE: Colinear lines.</li> <li>b) LINE: The line has only one size.</li> <li>b) LINE: The line has a left and right</li> </ul>	A17 A20 A29 A6 A14
		lines are generally indicated by lowercase letters Refers to the line in a redundant, indefinite or incomprehensible	<ul> <li>b) LINE: When we use lowercase letters.</li> <li>b) LINE: When we use lowercase letters of the alphabet: a, b, c</li> <li>b) LINE: We always use lowercase letters to set a straight line.</li> <li>b) LINE: When we use lowercase letters.</li> <li>b) LINE: Colinear lines.</li> <li>b) LINE: The line has only one size.</li> <li>b) LINE: The line has a</li> </ul>	A17 A20 A29 A6 A14 A24

Source: Pereira (2018, p. 69-70).



Theoretical category	Substantive category (point)	– PLANE (before FARMA	Unity of analysis	Student
			c) PLANE: Computer table.	A21
	Plane object	Associate plane with plane objects	c) PLANE: Computer screen.	A22
			c) PLANE: a plane thing.	A25
	Quadriateral	Associates plane to a figure with four sides or formed by four lines	c) PLANE: It's a rectangular form.	A1
			c) PLANE: Something linear.	A2
		Accesiate plane with	c) PLANE: When your base is linear.	A4
	Line	Associate plane with the line	c) PLANE: The surface to be flat must be linear.	A20
Quasi-			c) PLANE: There's no curve, it's linear.	A33
Concept 16 UA (48%)	Plane surface	Associates the plane with a flat surface, without ripples	c) PLANE: It's when you have a flat view of something, where its base is a straight line.	A3
			c) PLANE: It's a plane view.	A7
			c) PLANE: It's a plane floor.	A8
			c) PLANE: It's a plane object; it is one that has nothing on the surface.	A14
			c) PLANE: It is a surface without ripples.	A16
			c) PLANE: The floor.	A24
			<ul> <li>c) PLANE: A ripple- free table surface.</li> </ul>	A27
			c) PLANE: A linear floor.	A28
Daily 4 UA (12%)			c) PLANE: A plan is for you to have a plan to do.	A5
		Associate the word plan to planning something	c) PLANE: When I'm going to make a deal and I have to have a plan.	A13
			c) PLANE: When I plan something.	A15

### Chart 11 – PLANE (before FARMA) by category

Page| 152



			c) PLANE: Planning.	A23
			c) PLANE: It's a horizontal thing.	A10
			c) PLANE: The ground.	A19
		Refers to the plan in a	c) PLANE: A plane.	A26
	Undefined	redundant, indefinite or incomprehensible way	c) PLANE: Where we make geometric drawings.	A29
			c) PLANE: Square, with no curves.	A30
Others			c) PLANE: Lines togheter.	A32
13 UA (40%)	Didn't answer	Didn't answer	c) PLANE: Didn't answer.	A6
(4070)			c) PLANE: I don't know.	A9
			c) PLANE: I don't know.	A11
	Doesn't know	Write explicitly that	c) PLANE: l don't know.	A12
		doesn't know	c) PLANE: l don't know.	A17
			c) PLANE: l don't know.	A18
			c) PLANE: I don't know.	A31

Source: Pereira (2018, p. 72-73).

Chart 12 – PLANE (after FARMA) by category				
Theoretical category	Substantive category (point)	Description	Unity of analysis	Student
Concept 2UA	Infinite	Associates plane to a	c) PLANE: It is formed by infinite LINES.	A8
(6%)	mmme	set or to infinite lines	c) PLANE: Rows of straight lines.	A11
		Associate plane with plane objects	c) PLANE: Something spaceful, like the blackboard in the room.	A13
Quasi- Concept 27 UA	Plane object		c) PLANE: The blackboard in the classroom gives an idea of plane.	A18
(82%)			c) PLANE: Similar to a sheet.	A22
		c) PLANE: A notebook sheet.	A28	
			c) PLANE: It's the blackboard from school.	A29



c) PLANE: The floo a basketball cour c) PLANE: A sheet cardboard.	rt. A31	
c) PLANE: A sheet	rt.	
	of A32	
c) PLANE: The bott	om	
of a swimming po		
c) PLANE: The uni		
of four straight lin		
that form a portic		
c) PLANE: It's clos		
Associates plane to a with four points	45	
figure with four sides c) PLANE: The uni		
Quadrilateral or formed by four of fours lines.	A23	
lines or lines c) PLANE: It has for		
linear sizes.	A24	
c) PLANE: It conta		
four straight lines a	and A27	
many points.		
c) PLANE: A portio		
occupied by bodie		
c) PLANE: A portio		
where many poin	its A7	
fit.		
Associates plane to a c) PLANE: a portion		
Region place, space or region full of points and		
occupied by bodies, many straight line		
points or lines c) PLANE: It has ma	· · ·	
points and many li	nes A16	
inside.		
c) PLANE: In a pla		
there are infinite	e A19	
points.		
c) PLANE: When v	Δ6	
use Greek letters	5.	
c) PLANE: It is		
represented by		
Refers to the fact that lowercase Gree	k	
Simbology plans are generally letters; e.g.: α, f		
indicated by Greek c) PLANE: When v	A15	
letters use Greek letters	S.	
c) PLANE: When v		
use Greek letters	s.	
c) PLANE: When v	A20	
use Greek letters	S.	
c) PLANE: It's a kine	d of A1	
room floor.	AT	
c) PLANE: It's easi	er	
Associates the plane with examples, in	na A9	
Associates the plane Plane surface with a plane surface,	or	
plane surface with a plane surface, plan etc.		
without ripplos plan etc.	JE: A	
without ripples c) PLANE: A		
Without ripples	ts AD1	
c) PLANE: A		

Page | 154



			c) PLANE: The surfasse aof a table.	A30
Others 4 UA Undefined (12%)			c) PLANE: Plane is área.	A4
	Refers to the plan in a redundant, indefinite	<ul> <li>c) PLANE: Formed by even more points like straight lines, but they are together.</li> </ul>	A12	
		or incomprehensible way	c) PLANE:It has two directions	A25
			c) PLANE: The sky is plane because it has stars that are points.	A26

Source: Pereira (2018, p. 73-75).

